

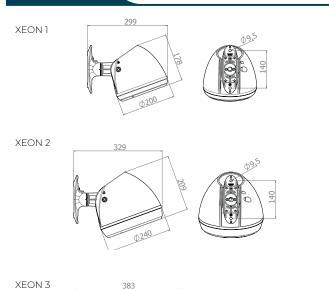
ECLATEC

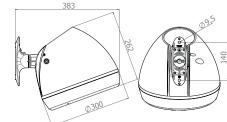


# DESCRIPTION

Product name	XEON 1	XEON 2	XEON 3
Housing	Injection die-cas	t aluminium body	
Bowl	Thermally tough	ened glass	
Finish	Polyester powde	er coating, any colo	ur available
Impact protection	IK 09	IK 10	
Ingress Protection	IP66 Extruded silicone gasket Cable gland with anchoring device Breathing system with activated carbon filter		
Dimensions (dia x h)	200 x 178 mm	240 x 209 mm	300 x 262 mm
Weight	3.3kg	3.9kg	5.5kg
Windage area	0.03m <sup>2</sup>	0.04m <sup>2</sup>	0.06m <sup>2</sup>
Materials used	Aluminium 71% Steel 10% Glass 6%, Plastic 2% Other 11%	Aluminium 72% Glass 8% Steel 2%, Plastic 2% Other 16%	Aluminium 74% Glass 10% Steel 2% Plastic 2% Other 12%
Electrical class	Class I or II	Class I or II	
Wiring	Luminaire pre-wired in the factory		

# DIMENSIONS







# XEON 1





## SOURCES & PHOTOMETRIC DISTRIBUTIONS

	XEON 1	XEON 2	XEON 3
Sources	СОВ	XEON	
Colour temperature	2700 K, 3000 K, 4000 K		
Optical Distribution	UNILENS	ORALENS	
	PFI, PFM, PFL PFI, PFM, PFL, ERS, ERL		
Power supply current	Adjustable up to	700 mA	

E/L/P: Lighting/Luminance/Projection, R/C/T/F/P: Road/Circular/Pavement/Beam/Zebra crossing, E/S/L/A/D/C: Narrow/Standard/Wide/Asymmetrical/Right/Left



#### XEON Modules

### OPTIONS

	XEON 1	XEON 2	XEON 3
At the lighting point			
Adjustable current (driver or bottom of the pole)	$\checkmark$	$\checkmark$	$\checkmark$
Dimming (driver, bottom of the pole or Bluetooth)	$\checkmark$	$\checkmark$	$\checkmark$
Built-in detection	-	-	-
Remote detection	$\checkmark$	$\checkmark$	$\checkmark$
DALI protocol	$\checkmark$	$\checkmark$	$\checkmark$
Smart-Ready® configuration (ZD4i)	-	$\checkmark$	$\checkmark$
In a local network			
Communicating detection with pilot wire	V	v	v
Wireless communication sensing	$\checkmark$	$\checkmark$	$\checkmark$
Remote management			
WIZARD CMS system	$\checkmark$	$\checkmark$	$\checkmark$
Details of the functions available on pages 272 to 279 and in	the LED e monsis I	ocated on under th	o flan on tho

Details of the functions available on pages 272 to 279 and in the LED synopsis located on under the flap on the front cover

## ACCESSORIES

### Visor options, canon, anti-glare grill and diffusing glass

Visor





Anti-glare grill

Canon



## MECHANICAL INTERFACES

Mounting for conical or cylindro-conical pole Tilts:



Position indicators in increments of 5° - Adjustment on the horizontal plane: -60° to +60° with end stop, screw lock - Max. adjustment on the vertical plane: 0° to +75°, screw lock



Wall bracket via specific slider Spacing: 140 mm

Lateral bracket mounting



- Adjustment in the horizontal plane: - 75° to + 75° (illumination upward or downward), ATTENTION graduations range only from -40° to +40° with limit stop, locked by screw. Max adjustment in the vertical plane: XEON 1: -15° to +60°, locked by screw XEON 2: -15° to +65°, locked by screw XEON 3: -15° to +70°, locked by screw



**XEON Top** penetrating fixing for pole ø60 / ø62 mm x 324mm. - XEON 1: from 5° to 85°, h = 184 to 345 mm - XEON 2: from 5° to 90°, h = 164 to 365 mm - XEON 3: from 5° to 95°, h = 128 to 397 mm




Post top bracket, outreach 515 mm for XEON 1, 538 mm for XEON 2 and 578 mm for XEON 3  $\,$ 

## MAINTENANCE

Maintenance of the equipment and LEDs

Projector opening with 3 captive screws (safety wire) Rapid electrical disconnection without tools Removable LED module on site









**XEON** RGBW



XEON RGBW			
Product name	XEON 1	XEON 2	XEON 3
Applications	Heritage buildin visual accentuati	g enhancement, il ion	lumination,
Static colours	Monochromatic lights, red, green, blue, white and combinations of these four colours		
Chromatic variations	Chromatic variations		
Control	DMX protocol (DALI protocol on request)		
Programmation	Optional programming of the driver, for fixed colours or chromatic variations, using a programming module		
Wiring	Prewiring of DMX in the factory		

### XEON 1

Intensity (mA)	700	
Optical Distribution	PFL (Aperture at Imax/2 = 36°) PFM Aperture at Imax/2 = 22°)	
Color	Outgoing flow (Im)	Power (W)
Red	160	10
Green	360	11
Blue	85	11,5
White	590	11

## XEON 2

Intensity (mA)	700	
Optical Distribution	PFI with 10° diffuser or 30° diffuser	
Color	Outgoing flow (Im)	Power (W)
Red	650	15
Green	940	18
Blue	235	18
White	925	18

## XEON 3

Intensity (mA)	700	
Optical Distribution	PFI with 10° diffuser or 30° diffuser	
Color	Outgoing flow (Im)	Power (W)
Red	490	11
Green	710	13,5
Blue	180	13,5
White	700	13,5





XEON Fixed camera XEON CCTV camera XEON Loudspeaker

# CCTV

XEON 2 and 3 can integrate CCTV cameras, connected by Web browser, which operate day and night.

Product name	XEON 2	XEON 3
Protocol	Compatible with the protocol defined by ONVIF (open protocol: Open Network Video Interface Forum) and therefore compatible with most security systems	
Connection	Internet connection allowing viewing from a control station	
Resolution	Full HD 1920x1080, digital image quality	zoom, optimization of
Recording	Possible on SD card	
Power supply	PoE ou DC	
Fonctionnality	Detection	
Impact protection	IP 66	
Ingress Protection	IK 10	
Working temperature	-20°C to +50°C	
Power	8 to 10W	
Dimensions and mechanical interfaces	Refer to chapter LIGHTING	3



**Fixed** camera A discreet solution, with a fixed SAMSUNG camera entirely integrated into the projector and three compatible lenses according to the installation height, the field of view and the area of coverage.



#### CCTV camera

A dissuasive and visible solution, with an AXIS PTZ camera offering panoramic vision and the possibility of horizontal and vertical movement, allowing objects to be tracked on the move.

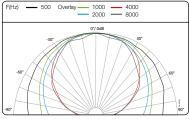
# SOUND

XEON 2 and 3 can integrate a **loudspeaker** allowing voice messages, information or music to be broadcast. This 100 V analog sound system is connected to an on-site audio amplifier, which provides power directly to the speaker.

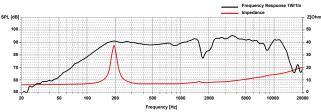
The audio amplifier is also connected to the audio source.

Product name	XEON 2	XEON 3
Finitions	Polyester powder coating,	any colour available
Electroacoustic system	- Transformer 50 W - Impedance 8 Ω - Sound pressure level 89 α to 17 kHz - Frequency response of 2 - Working temperature: -4	50 Hz to 7000 Hz
Dimensions and mechanical interfaces	Refer to chapter LIGHTING	3





#### Acoustic pressure (1 W / 1 m)









XEON 3 GOBO

## GOBO

XEON 3 can integrate a GOBO projector capable of projecting monochrome or multicolored black and white images or messages up to 12 m. In order to provide maximum resolution, the optics of GOBOs Floodlights are made of dichroic glass, allowing superior flexibility of colours and light effects, including metallic or pastel colours (metallic GOBOs available).

In addition, the 5500K LED source with IRC 80 provides crisp, clear projection with perfect colour rendering, regardless of the surrounding environment.

Product name	XEON 3
Housing	Injection cast aluminium body, module and mechanical interfaces
Bowl	Heat-tempered and screen-printed glass bowl
Finish	In polyester powder coating, in a choice of colours
Power	34 W
Impact protection	IK 10
Ingress Protection	IP 66
Weight	6.8kg
Windage area	0.06m <sup>2</sup>
Electrical class	Class I only
Wiring	Pre-wired in the factory
Dimensions et interfaces	Refer to chapter LIGHTING

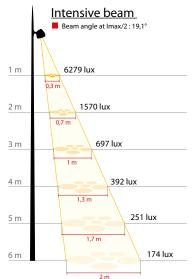


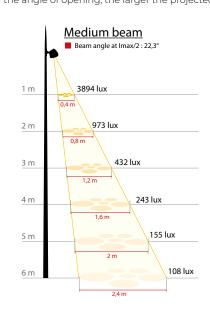
## INSTALLING/ CHANGING THE GOBO

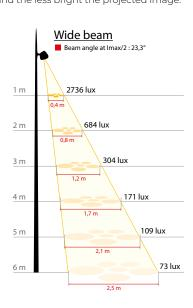
Opening	Open the XEON via the three captive screws on the front panel to access the internal projector
Installation	Easy installation of the GOBO in the projector following instructions
Adjustment	Adjust the focus by turning the lens (by first unscrewing the locking screw, and tightening it after adjustment)

## CHOICE OF LENS

Three lenses allow a great diversity between the size of the projected graphics and the projection distance. In general, for the same projection distance, the larger the angle of opening, the larger the projected area, and the less bright the projected image.







## **RENDERINGS, EFFECTS AND PATTERNS**

A large library of figurative GOBO patterns such as foliage or clouds, as well as abstract patterns, are available on request. ECLATEC can also create **personalized patterns** on any theme, or using a photo, as requested by the customer.

#### In steel

Disk cut to pattern, logo, with text required. This is the least expensive solution for colourless projection.

#### In glass

Examples of existing patterns:

The colored GOBOs are formed by superimposing layers of dichroic glass with engraved shapes, to mix the colours necessary for the image by subtraction. These custom glass GOBOs are ultra-thin (1.1mm thick for monochrome and black and white models, and 1.9mm for multicolored models), providing excellent image projection.

#### Examples of existing patterns:



The pattern to be projected must be provided in a vector format, in order to be transcribed on the GOBO. ECLATEC can convert your computer files into this format.

## EXEMPLES OF USES



Projection of patterns on the ground



Projection of messages on buildings

